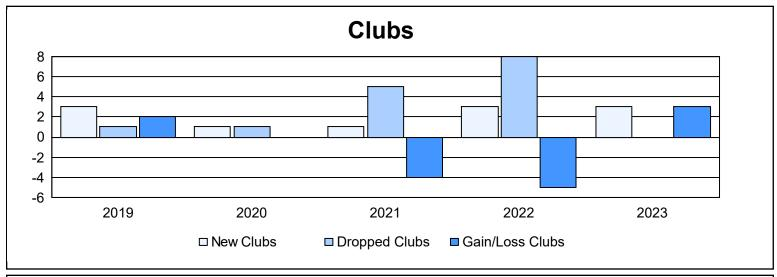
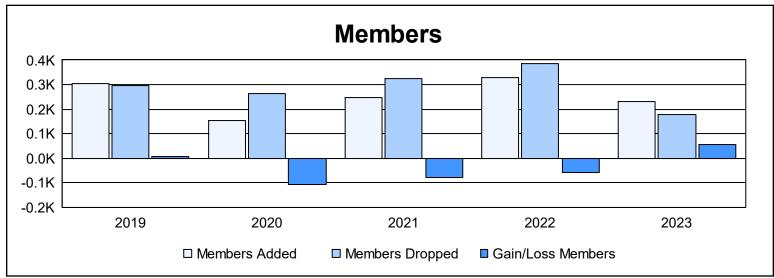
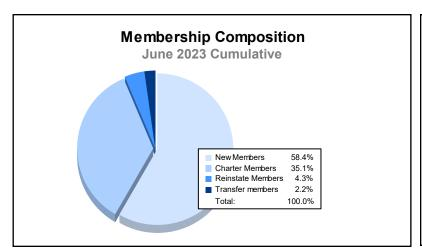
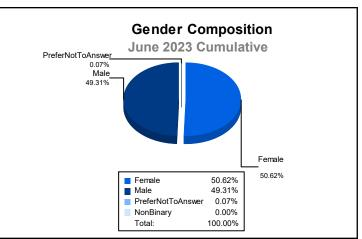
District LA 6 As of June 2023 Cumulative

Year	New Clubs	Dropped Clubs	Gain/ Loss Clubs	New Members	Charter Members	Reinstate Members	Transfer Members	Total Member Added	Total Members Dropped	Gain/ Loss Members
2018-2019	3	1	2	189	91	22	1	303	295	8
2019-2020	1	1	0	89	44	14	8	155	262	-107
2020-2021	1	5	-4	177	59	10	2	248	326	-78
2021-2022	3	8	-5	142	113	69	5	329	387	-58
2022-2023	3	0	3	135	81	10	5	231	177	54
Average	2	3	-1	146	78	25	4	253	289	-36









MBR0065 Page 2 of 2 9/8/2023 4:12:46PM